

ERO Enterprise Program Alignment Efforts

Ken McIntyre, Vice President, Standards and Compliance Board of Trustees Compliance Committee August 15, 2018

RELIABILITY | ACCOUNTABILITY











- Electric Reliability Organization (ERO) Enterprise program implementation and execution consistency is a common concern reported by stakeholders
- NERC working with the Compliance Certification Committee (CCC), designed and implemented the Program Alignment process to identify and manage consistency issues



Program Alignment Process

Track

Identify & Capture Issues

- Program Oversight and Monitoring
- Survey Responses
- Stakeholder Reporting
- NERC Central Repository

Triage

Classify, Analyze, & Prioritize

- NERC Initial Screening
- Regional Input and CCC Alignment Working Group Engagement
- Materiality and Priority
- Responses and Recommendations

Transparent

Post & Report

- Program Alignment Issues and Recommendations Tracking
- Quarterly Reporting
- Regional Program Information



CCC Alignment Working Group (AWG)

- CCC AWG researches and frames issues when additional information or context can enhance understanding of issues
- Continued outreach in collaboration with the CCC AWG
 - Regional Entity workshops
 - Standards and Compliance Workshop
 - Trades and Forums

Initial Observations



- Outreach and collaboration with AWG effective
- Transition in 2018 to more stakeholder-identified submissions
- Spectrum of issues with varied specificity
 - NERC-identified program-based (e.g., self-certification processes, compliance oversight plans, etc.)
 - Specific compliance or enforcement submissions





Issue	2017	2018	Completed	In Progress
Regional Consistency Reporting Tool (now closed)	2	n/a	2	0
Consistency Reporting Tool (launched August 2017)	3	3	6	0
NERC	7	1	5	3
Stakeholder	0	2	2	0
Total*	12	6	15	3
*As of August 1				



- ERO Enterprise Program Alignment Process page <u>https://www.nerc.com/pa/comp/Pages/EROEnterProAlign.aspx</u>
- Consistency Reporting Tool (EthicsPoint)
 https://secure.ethicspoint.com/domain/media/en/gui/51749/index.html
- Issues and Recommendations Tracking
 https://www.nerc.com/pa/comp/ERO%20Enterprise%20Programm%20AlignmentDL/Issues-Recommendations EXTERNAL.xlsx
- Regional Program Information Matrix
 https://www.nerc.com/pa/comp/ERO%20Enterprise%20Programm%20AlignmentDL/Regional Program Information Matrix.xlsx





Questions and Answers





Trends in Operations and Planning Violations

Ed Kichline, Senior Counsel and Director of Enforcement Oversight Ken McIntyre, Vice President of Standards and Compliance Board of Trustees Compliance Committee August 15, 2018

RELIABILITY | ACCOUNTABILITY











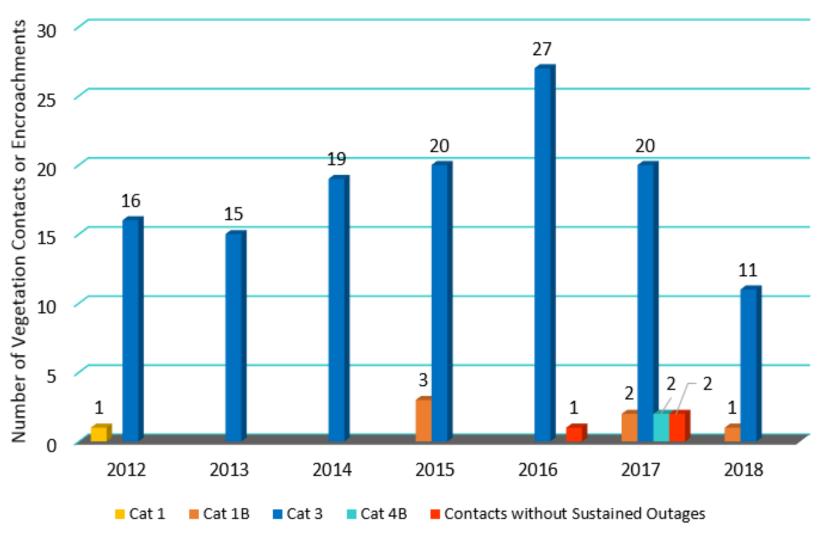
Trends in Operations and Planning Violations

- Vegetation Management (FAC-003)
- Facility Ratings (FAC-008-3/FAC-009-1)
- Protection System Maintenance and Testing (PRC-005)



Vegetation Contacts and Encroachments

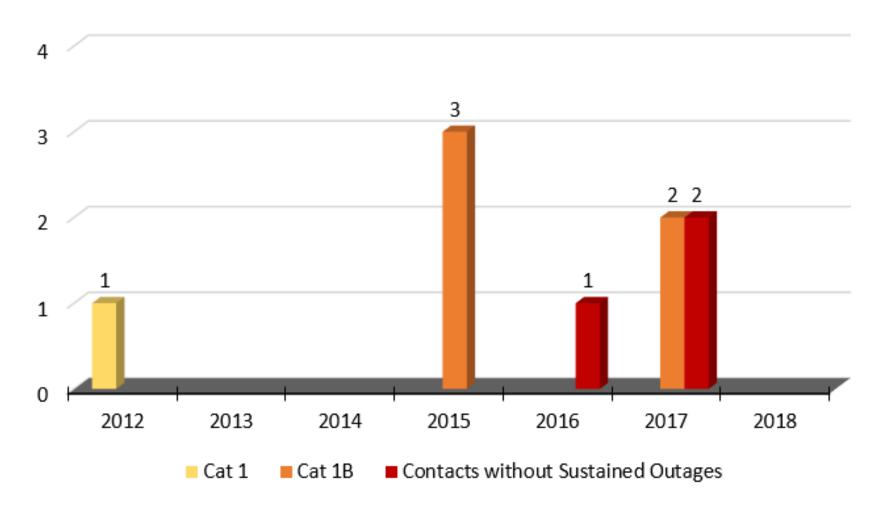
Vegetation Contacts and Encroachments





FAC-003 Violations Resulting in Vegetation Contacts

FAC-003 Violations that Resulted in Vegetation Contacts



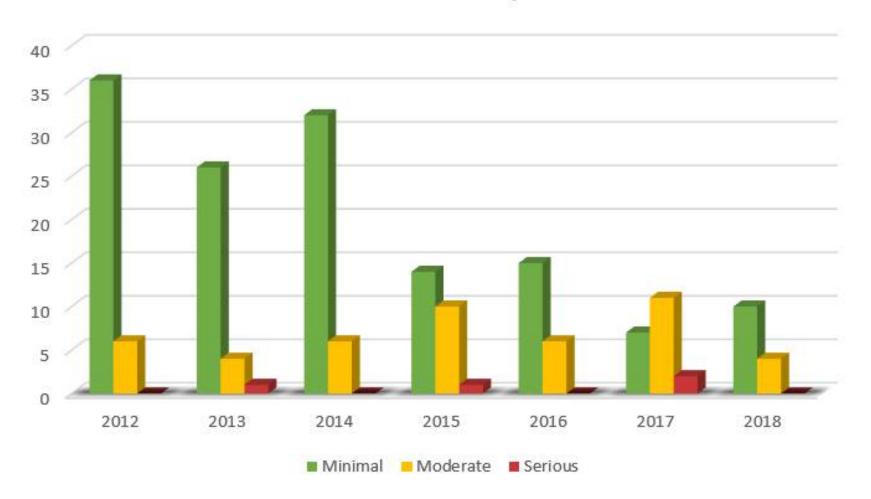


Vegetation Management

- Three Full Notices of Penalty filed in Q2 2018 dealt with FAC-003 issues.
- Shared similarities related to control failures:
 - One failed to address changing field and weather conditions resulting in increased vegetation growth (NP18-11-000);
 - The second missed an aerial inspection and a foot inspection assumed the danger vegetation was already noted (NP18-12-000); and
 - The final registered entity failed to specify observation criteria to be reported following vegetation inspections (NP18-13-000).



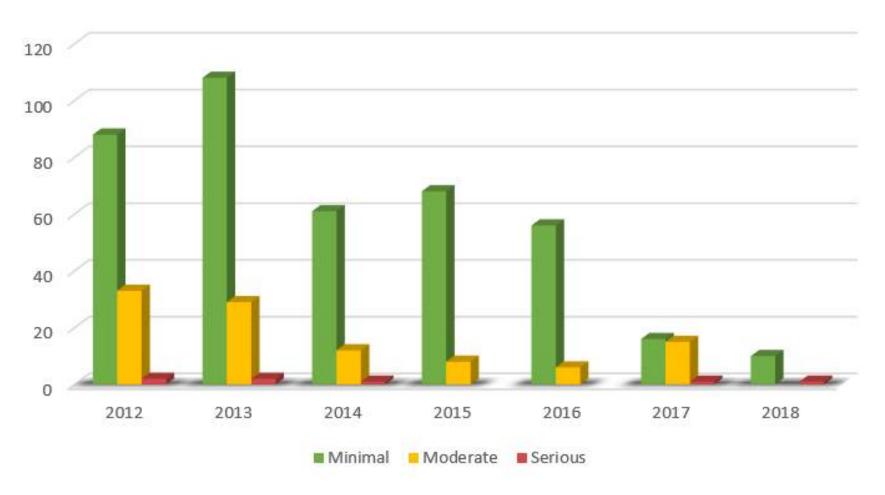
Trends in FAC-008-3/FAC-009





Protection System Maintenance and Testing

Trends in PRC-005 R2





Facility Ratings and Protection Systems

- Moderate and serious risk FAC-008 and PRC-005 violations
- Accuracy of equipment inventory
- Change management



Risk-based Compliance Monitoring

- Compliance Monitoring and Enforcement Program Implementation Plan
 - Risk Elements
 - Risk Focus Areas
- Inherent Risk Assessments
 - Entity-specific
 - Performance history
- Evaluation of controls during CMEP activities
 - Reliable operations supported by sustainable practices
- Regional perspectives

Addressing the Risks



- Sharing controls and best practices
 - Trade groups
 - Regional colleagues
- Self-assessment





Questions and Answers





Compliance Monitoring and Enforcement Program Quarterly Report Q2 2018

Ed Kichline, Senior Counsel and Director of Enforcement Oversight Ken McIntyre, Vice President of Standards and Compliance Board of Trustees Compliance Committee August 15, 2018

RELIABILITY | ACCOUNTABILITY





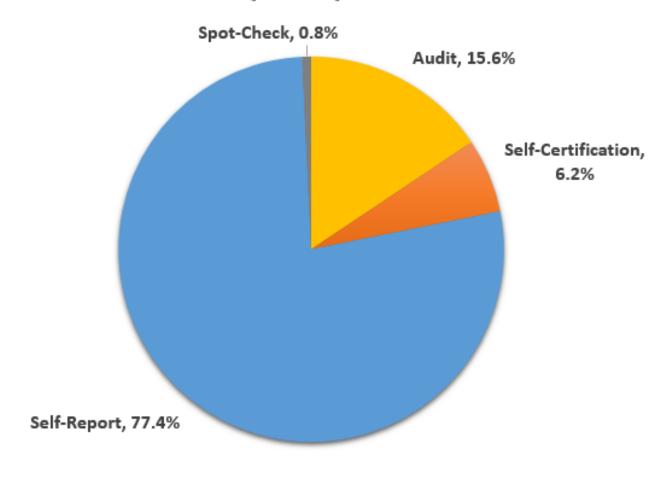






Entities Finding Noncompliance

Percentage of Noncompliance by Discovery Method in Q1 and Q2 2018





Timely Mitigation of Risk of Noncompliance

Ongoing Mitigation by Discovery Year

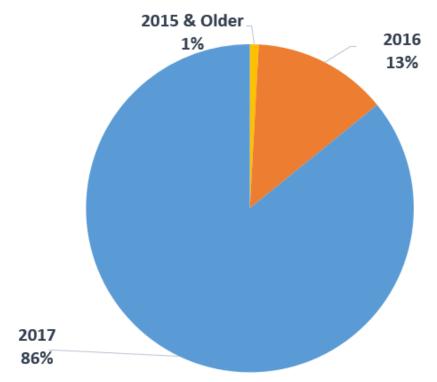


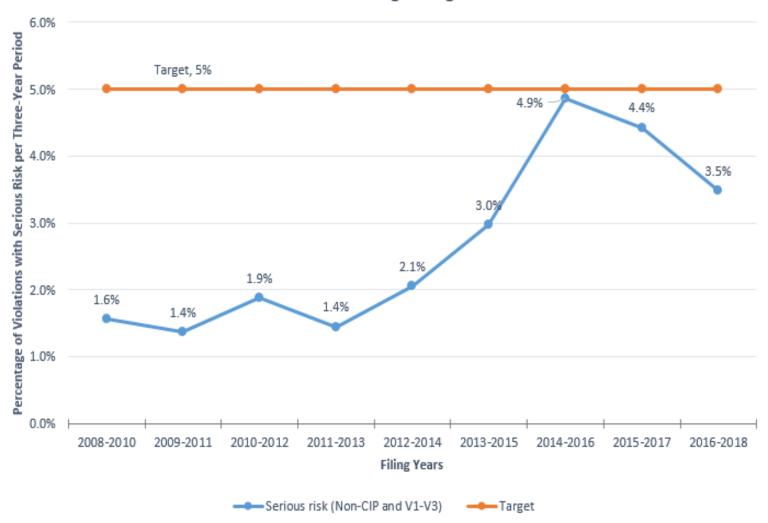
Table A.1: Mitigation Completion Status									
Time Frame	Required Mitigation	On-going	Progress Toward Goal	Threshold	Target	Progress Since Last Quarter			
2015 and Older	10206	9	99.91%	99%	100%	0.01%			
2016	1153	129	88.8%	85%	90%	3.36%			
2017	2020	868	57.0%	70%	75%	10.9%			



Tracking Risk of Noncompliance

Non-CIP and V1-V3 Serious Risk Violations

3-Year Rolling Average

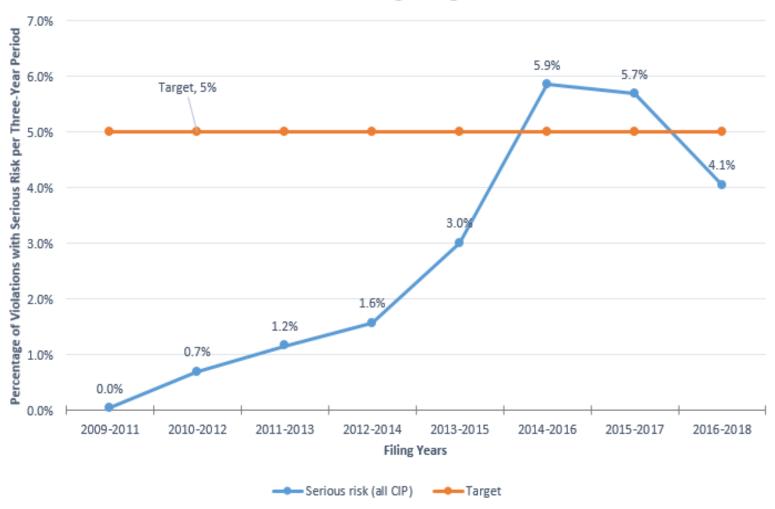




Tracking Risk of CIP Noncompliance

CIP Only Serious Risk Violations

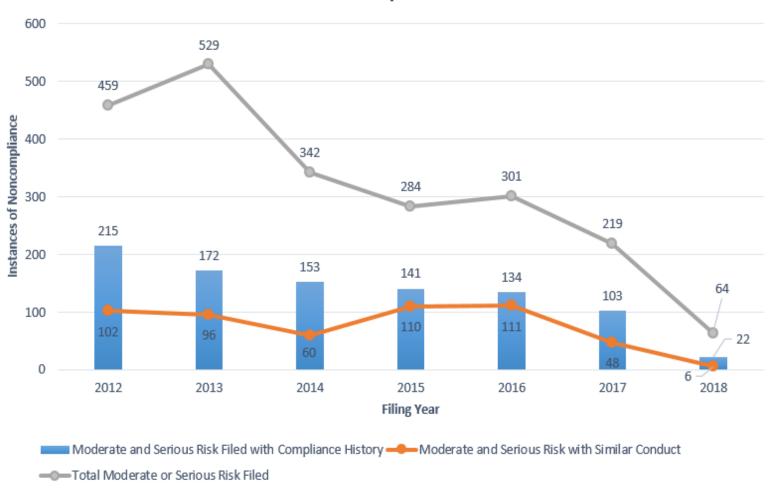
3-Year Rolling Average





Avoiding Recurrence of Noncompliance

Compliance History for Moderate and Serious Risk Noncompliance





Most Violated Standards by Risk

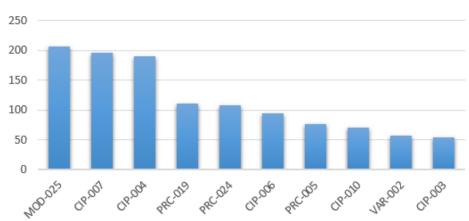
Most Violated Standards by Risk Filed in 2017-2018



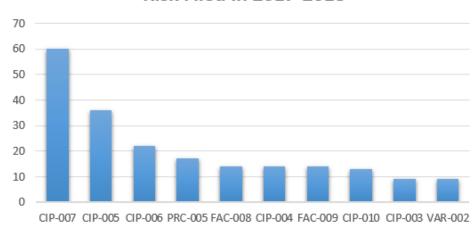


Most Violated Standards by Risk

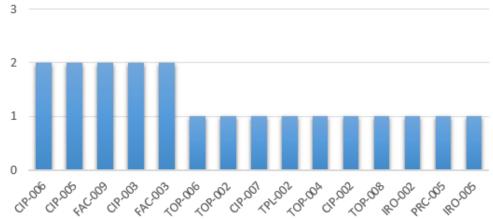
Most Violated Standards by Minimal Risk Filed in 2017-2018



Most Violated Standards by Moderate Risk Filed in 2017-2018



Most Violated Standards by Serious Risk Filed in 2017-2018



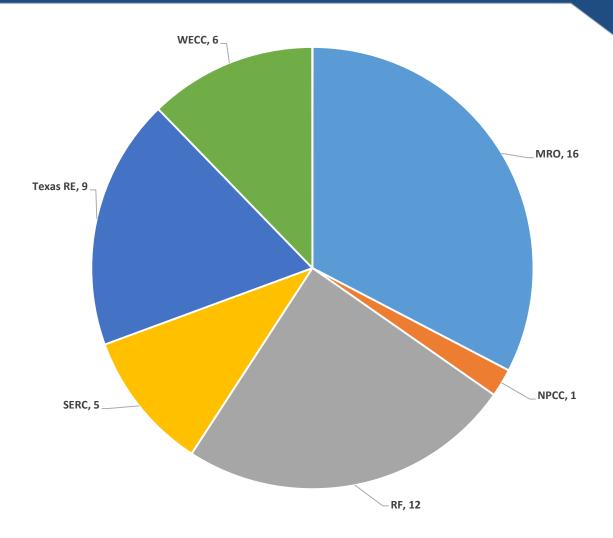


Compliance Guidance

- Implementation Guidance
 - Three endorsed, one non-endorsed, and one currently under review



Coordinated Oversight Program for MRREs



Percentage of MRREs under Coordinated Oversight by Lead RE





- Program Alignment Items:
 - Twelve completed and
 - Six in progress.
- Continued outreach in collaboration with CCC Alignment Working Group at Regional Entity workshops





Questions and Answers

